



26M OPTION: A



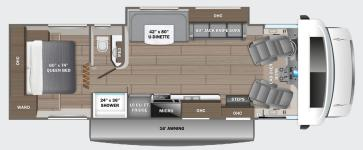
26XD

OPTION: A

29XK

OPTION: A





31F

OPTION: A

OPTIONS





EXTERIOR



Standard Graphics Package

STANDARDS & OPTIONS

CUSTOMER VALUE PACKAGE

JRide®: Computer-balanced driveshaft, standard front and rear stabilizer bars, Hellwig® helper springs, rubber isolation body mounts

One-piece, seamless, fiberglass front cap

Automotive-bonded, panoramic window in front cap with

power shade Heated holding tanks (12V pads) Electric patio awning with LED lights

Black holding tank sprayer

Sony® infotainment center with Apple® CarPlay™ and Android

Backup and side-view cameras LED HD Smart TV in living area

Ford® E-450 chassis
GVWR- 14,500 lb.
GCWR- 22,000 lb.
7.3L V-8 325 HP engine with 450 ft.-lb. torque
6-speed TorqShift® series transmission with overdrive

210-amp alternator

Catalytic converter theft deterrent E-rated highway tires- LT225/75R16 Tire pressure monitoring system (TPMS)

Power anti-lock brakes with power steering 7,500 lb. hitch with 750 lb. tongue capacity and 7-pin plug

12V chassis battery 55 gal. fuel tank

Swivel driver and passenger seats (24B, 26XD, 31F) Remote-controlled, side-view mirrors

Tilt steering wheel Cruise control Hill start assist

Electronic stability control

Traction control Auxiliary start switch

Power windows and door locks Driver and passenger airbags

Privacy curtain for cab area

EXTERIOR

StrongholdVBL™ roof, floor and sidewalls

Bead-foam insulation (R-24 max roof, R-9 max floor, R-5 max walls)

TPO laminated roof

Aluminum running boards Fiberglass exterior walls with vinyl graphics

Leveling jack prep Frameless windows

Remote keyless cab entry Entrance door with industry's largest travel-view window

Electric-powered entrance step with integrated house battery compartment

(2) high-output, marine-grade exterior speakers

Slideout awning(s)

Pass-through storage compartment with light (select models)
Third brake light

Roof ladder

4 in. bumper tube sewer hose storage

Prep for satellite dish Cable TV hookup with RG-6 coax Digital antenna with signal booster

4,000W generator

Solar prep

12V house battery Transfer switch with reverse polarity protection

30-amp electrical service

12.2 gal. propane tank (41 lb.)

LP quick-connect hookup Exterior utility center

Winterization drain system

Outside shower 12V demand water pump

Water filtration system

INTERIOR

Overhead bunk with 750 lb. capacity and safety net

84 in. ceiling height High-intensity, recessed LED ceiling lights LED-lit slideout fascia

Hardwood cabinet doors and drawer fronts

Ball-bearing drawer guides Interior entrance door grab handle

Interior command center

Pleated blackout shades 15,000 BTU ducted A/C 30,000 BTU auto-ignition furnace

Electric fireplace (26M)

6 gal. gas/electric DSI auto-ignition water heater Jayco-exclusive, easy-operation legless dinette table 2-point lap safety belts in all designated seating locations

Car seat tethers (select floorplans) 10 cu. ft. 12V refrigerator Furrion® all-in-one cooktop and oven

Residential-size microwave

Stainless steel kitchen sink
Decorative kitchen backsplash
Pop-up charging station with 120V outlet and USB plugs
LED-lit pressed countertops

Shower with decorative ABS surround and skylight Stainless steel bathroom sink

Toilet with foot flush

Vent fan in bathroom
Queen-size bed with bedspread (24B, 26XD, 29XK, 31F)
Queen-size power Murphy Bed (26M)
USB port and wireless charging in nightstands (26XD, 29XK, 31F)
USB port in cabinet over bed (24B, 26M)

Under-bed storage (select models)

Large wardrobes Bunks with industry-exclusive 300 lb. capacity each (31F)

Smoke alarm Carbon monoxide detector

Fire extinguisher

Automatic hydraulic leveling jacks Theater seating ILO dinette and additional TV in cab-over (24B, 26M)

Theater seating ILO sofa (26XD, 29XK, 31F)

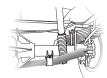
200W solar panel with dual controller and second house battery Dual A/C units with power management system (26M, 29XK, 31F) Folding windshield sun shade





COMPUTER-BALANCED DRIVESHAFT

Ensures smooth and efficient power transfer to the wheels



STANDARD FRONT & REAR STABILIZER BARS

Reduces the body roll of a vehicle during fast cornering or over road irregularities



HELLWIG® HELPER SPRINGS

Work with the chassis' existing springs to give the RV more support, improving stability under heavy loads



RUBBER ISOLATION MOUNTS

Positioned near the tires to absorb road shock, dampen noise and minimize vibrations

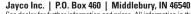
FLOORPLAN	GVWR (lbs.)	GCWR (lbs.)	WHEEL BASE	OVERALL LENGTH	EXTERIOR HEIGHT WITH SATELLITE AND A/C	EXTERIOR WIDTH	INTERIOR HEIGHT	FRESH WATER CAPACITY (gal.)	GRAY WASTE WATER CAPACITY (gal.)	BLACK WASTE WATER CAPACITY (gal.)
24B	14,500	22,000	181"	26′ 8″	11′ 6″	100"	84"	43	40	31
26M	14,500	22,000	181"	28' 8"	11′ 6″	100"	84"	44	41	32
26XD	14,500	22,000	181"	28' 8"	11′ 6″	100"	84"	44	40	31
29XK	14,500	22,000	223"	32′ 6″	11′ 6″	100"	84"	44	41	32
31F	14,500	22,000	223"	32' 6"	11′ 6″	100"	84"	47	41	31

Meet your Jayco Dealer



code for specification definitions

Some specs at the time of print may include estimates. For the most updated information, please visit Jayco.com



Jayco Inc. | P.O. Box 460 | Middlebury, IN 46540
See dealer for further information and prices. All information in this brochure and on www.jayco.com is the latest available at the time of publication approval. Jayco reserves the right to make changes and to discontinue models without notice or obligation. Photography may show optional equipment or props used for decoration purposes only. RVs built for sale in Canada may differ to conform to Canadian codes. JAYCO and the JAYCO BIRD IN FLIGHT are registered trademarks of Jayco, Inc. Printed in USA 10/23 ©2023 Jayco, Inc

